Virtual Mouse Operation Using Webcam

¹Dr. K. M. Rayudu, ²Dr. M. Narendra, ³P. Anitha, ⁴Dr. T. Siva Ratna Sai, ⁵M. Sandeep,

^{1,2,3,4,5}Department of Computer Science and Engineering

^{1,2,3,4}QIS College of Engineering and Technology

⁵Malla Reddy College of Engineering and Technology

¹kmrayudu@mrcet.edu.in, ²narendra.m@qiscetedu.in, ³anitha.p@qiscetedu.in,

⁴sivaratnasai@qiscetedu.in,⁵sandeep.m@mrcet.ac.in

Corresponding Author Mail: qispublications@qiscet.edu.in

Abstract

Article Info Page Number: 536 - 549 Publication Issue: Vol 70 No. 2 (2021)

Article History Article Received: 05 September 2021 Revised: 09 October 2021 Accepted: 22 November 2021 Publication: 26 December 2021 An effective and dependable model is employed to operate mouse activities virtually using a webcam. The programme allows for easy and efficient computer interaction. Applications are created that support mouse operation. The concept of operating computers with the eyes and nose will be extremely helpful for people with disabilities. Additionally, this form of control will do away with the need for a second person to operate the computer. Our method uses face detection and facial features to capture the movement of the mouse cursor in real-time. By minimizing the use of external hardware, it improves upon the current system. Our goal is to build a system that allows users to interface with computers by moving their heads and blinking their eyes.

1. INTRODUCTION

Human-computer connection is become more and more convenient as computers have permeated every aspect of our daily lives. While most people take these amenities for granted, people with physical limitations have a lot of trouble using these tools in a proper manner. People who have severe physical limitations that greatly impede their ability to control their fine motor, in particular, may also have severe movement problems. As a result, individuals might be unable to converse and type using a standard keyboard and mouse. In this case, it's crucial to make use of efficient assistive technologies to make sure that these folks can use the system.

1.1 PURPOSEOFTHEARTICLE

The programme allows for easy and efficient computer interaction. Applications are created that support mouse operation. A disabled person will find enormous benefit in the concept of operating computers using their eyes and nose. Additionally, this form of control will reduce the need for a second person to assist you in using the computer.

1.2 SCOPEOFTHEARTICLE

By using peripherals like a mouse and keyboard, the user of the suggested system gets around the drawback of the current system. Through non-contact interface technology, we hope to create a straightforward, transportable, and inexpensive assistive gadget. Our technology eliminates the need for the subject to wear a controller to move the cursor on a computer.

1.3 FEATURESOF THEARTICLE

To help the userget access to his device without the use of the external mouse.

- Hands-freemousecontrolling.
- Controllingmousemotionsusingfacialgestures.
- Toestablishavision-basedsystem

1.4 MODULEDESCRIPTION:

The activities in the application are divided into modules as mentioned below:

1. **FaceDetection**It is a method for identifying people's faces in pictures and videos. Face detection is often done using OpenCV and dlib using a variety of techniques. The detector utilised here combines a linear classifier with the traditional Histogram of Oriented Gradients (HOG) feature.To identify facial characteristics like the eyes, ear, nose, and other landmarks, dlib has a facial landmarks detector integrated.

2. **Eye Detection**: We must first locate the eyes in order to start picture processing, and in order to discover the eyes, we must first locate a face. The facial keypoint detector takes as input a rectangle object of the dlib module that only holds a face's coordinates. To find faces, utilise the frontal face detector that is a part of dlib. For this, any classifier will suffice. If you desire high accuracy and time is not an issue for you, I would suggest utilising a CNN because it will offer significantly better accuracy, especially for non-frontal facing faces and partially

occluded faces.

3. **Gaze Determination:** The goal of gaze detection is to identify where a person is looking on a display screen. In our work, we put this into practise by having a computer vision system place a camera above a monitor, and have a user move (rotation) his face to look at a new spot on the monitor. In our scenario, the user is asked to adjust his or her pupils whenever they look at a new area of the monitor screen.

4. **Cursor Movement**: Your Python scripts can automate interactions with other apps by controlling the mouse and keyboard with PyAutoGUI. The X coordinate rises from 0 to 1 travelling right, starting from the left. The Y coordinate, unlike in mathematics, begins at 0 at the top and increases downward. The mouse cursor is moved relative to its present location using the pyautogui.moveRel() function. Three arguments are also required by the pyautogui.moveRel() function: the number of pixels to move horizontally to the right, the number of pixels to move vertically downward, and (optionally) the duration of the movement.

5. **Eye Blink Detection**: With the aid of two lines, we can pinpoint the precise eye region where the blinks occur. Splitting the eyeballs, one is drawn horizontally and the other vertically. Blinking is the temporary closing of the eyes and fluttering of the eyelids. The natural process is quick. We must ascertain what transpires when the eye blinks. We can infer that the eye is shut or blinking. The eyelid is closed and the eyeball is hidden. linked between the upper and lower eyelids If this sequence of events lasted for between 0.3 and 0.4 seconds, we can interpret it as a blink. Longer than that can be interpreted as closed eyes.

2. **PROPOSEDSYSTEM**

The programme allows for easy and efficient computer interaction. Applications are created that support mouse operation. The concept of operating computers with the eyes and nose will be extremely helpful for people with disabilities. Additionally, this form of control will reduce the need for a second person to assist you in using the computer.Our method uses face detection and facial features to capture the movement of the mouse cursor in real-time. It circumvents the current system by not utilising external hardware.

The proposed system's objective is to develop an interface for the computer that responds to head motions and eye blinks. The user controls mouse actions on the screen with eye blinks. Left and right mouse click actions are executed on the screen by the left and right eye blinks. The user simply requires a webcam as an external device.

2.1. FEASIBILITYSTUDY:

The practicality of the suggested system will be checked as the following stage of the analysis. "Given infinite resources and time, all articles are viable." However, time and resources are actually in short supply. The article ought to follow time bounce and use resources as efficiently as possible. The approval of any article takes place here consistently.

Thereare3typesoffeasibilities:

- Technicalfeasibility.
- Operational feasibility.
- Economicfeasibility.

• TechnicalFeasibility:

We should analyse the technical challenges associated with the system in order to decide whether the proposed system is technically feasible. This application makes use of web technologies, which are widely used nowadays. Today, imagining a world without the internet is impossible. Technically, the proposed system is workable..

• OperationalFeasibility:

We should evaluate the users' level of awareness while assessing the system's operational viability. Since the consumers are accustomed to the technology, there is no need to train the staff on how to utilise the system, making it operationally feasible. The technology is also incredibly user-friendly and welcoming.

EconomicFeasibility:

We must take into account a number of elements to determine whether an article is economically feasible. as:

- Cost-benefitanalysis
- Long-termreturns
- Maintenancecosts

It only needs basic computer skills and no internet access, which is a very minimal requirement. Because it can be utilised easily by any company without additional financial burdens, the system is economically viable.

3.

SYSTEMDESIGN

System design is the process of transferring a user-focused document to programmers or database professionals. A design is a strategy for going about creating a new system. This process involves several steps. It provides the understanding and procedural details necessary for implementing the system that was recommended in the feasibility study. The stages of development involved in designing include both logical and physical ones. A walkthrough of the logical design is produced along with input and output specifications, implementation plan specifics, and an analysis of the current physical system.

The format of the fields is also designed, and the database tables are created by studying the system's functions. The database tables' fields should specify each table's function within the overall system. It is best to avoid adding extra fields because they can damage the system's storage space. The design of the input and output displays should therefore be user-friendly. The layout, buttons, and text fields all need to be clean and concise.

SOFTWAREDESIGN

Indesigning thesoftware following principles are followed:

• **Modularityandpartitioning**:Each system in a piece of software is intended to be composed of a hierarchy of modules and perform a distinct function.

- **Coupling:**components of a system should not be overly dependent on one another..
- **Cohesion:**modules ought to do one processing operation at a time.

• **Shareduse:**Allowing a single module to be called by other modules that require the function it provides will reduce duplication.

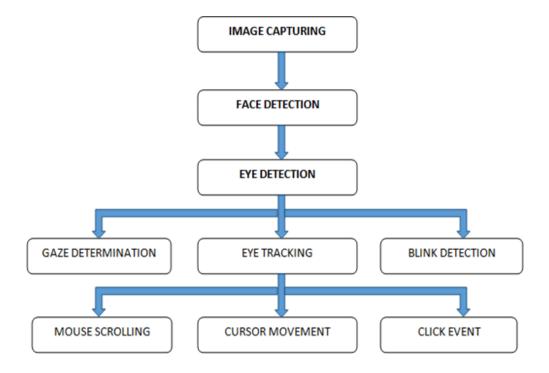


Fig1: System Architecture:

4. INPUT/OUTPUTDESIGN

4.1.1.1 InputDesign:

Procedures for gathering the required input data are most effectively created with the needs in mind. The input design was created with the idea that human engagement with the system would be the most efficient and straightforward.

Also, the measures are taken for the following

- Limiting the volume of input
- Prevent uninvited visitors in the classroom.
- Eradicatingextrasteps
- Possessiontheprocesssimple
- Atthisstage,theeffortformsandscreensare designed.

4.1.1.2 OutputDesign:

The system's interfaces are all made to allow users to operate it quickly and easily with the fewest keystrokes possible. On the screen, instructions and crucial information are highlighted. There are almost always helpful choice selection prompts and vital error notifications on each screen. Speedy processing and quick switching between screens are prioritised. Utilizing interactive processes, each screen is allocated to be as user-friendly as possible. In other words, the user can utilise the system effectively without much assistance from the operating hand book

5IMPLEMENTATION

5.1 VIRTUALMOUSEOPERATION

5.1.1 MouseOperation:

Providing good human-computer interactions is a crucial stage in the creation of interactive software. It is a means to deepen immersion in the virtual environment in the context of games. Comparatively speaking to the actuality of gadgets like head-mounted electrodes used in games, traditional interactions with the mouse, keyboard, or gamepad are restricted. Focusing on novel player-player interfaces with the virtual environment is an emerging trend. For instance, some methods track head motions using a headpiece device.

We attempted to investigate computer vision in this study piece with the overarching goal of creating a system that can decipher the movements of human facial characteristics. The

purpose of this article is to develop a straightforward prototype for face tracking and detection that mimics mouse action. We create a system that use a camera to track a facial feature, like the tip of the nose, and uses the movement of the tracked feature to control the mouse pointer on a computer. Another area of the face is used to perform the mouse clicking action. The head's rotation and eye blinking are taken into consideration while analysing facial motions. The head's three-dimensional position is monitored and displayed on a computer screen as 2D coordinates. Blinks that are done on purpose are noticed and taken as actions. The real-time video of the individual seated in front of the screen is the only way the tracker operates..

5.1.2 FaceDetection:

i) Face detection methods can be divided into two primary groups: feature-based and image-based. The feature-based approaches are predicated on the typical characteristics of human faces, including geometry or skin tone. Instead, face recognition is viewed as a more broad pattern recognition issue in image-based systems.

ii) Feature-basedapproach:

iii) These are predicated on the idea that, regardless of a person's ethnic background, their skin tone will always fall within a range. After identifying the border of a face, the image is searched for contiguous pixels belonging to a specific colour class. The face is then extracted from the image.

iv) Image-basedapproach:

The human face is viewed as a pattern in the image-based method that may be discovered by looking at samples. Therefore, detailed understanding of facial features is not necessary. By doing this, errors brought on by the usage of a face model that is unreliable or lacking are removed.

5.2 FEATURES

5.2.1 Imageacquisition:When a user approaches the camera, the system is launched. The tracking module receives frames from the video device through the image capture module.

5.2.2 Face Detection: To count the number of faces in the visual spectrum, the camera's frames are continuously scanned. Every time a single face is found, its location is calculated and sent to the algorithm for identifying features. An image-based face recognition method based on Haar faces is the strategy employed here..

5.2.3 FeaturesIdentification:Inthisstep,weapplyfivealgorithms

- i) Toretrievethelocationofthefaceonthescreenw.r.t.x-ycoordinatesofthescreen
- ii) Toidentifytheeye'slocationrelativetothelocationoftheface.
- iii) Toremoveunwantedareasedgesofthe face.
- iv) Toidentifygoodfeaturesi.e.tip ofthenosefortrackingpurposes.
- v) Toidentifyeyesanddetecteyeblinkthatisentirelybasedonthemovementsoftheeyelids

5.2.4 Comparing Frames: If the seized frame is the initial frame, the tracking module verifies this. The OpenCV framework is used to execute a global search for the first frame and compute the likelihood.

5.2.5 Initializing Tracker: Without any prior explicit knowledge of the surroundings, the tracking module automatically initialises the tracker by carrying out this global search on the first frame. The programme calculates new distances and coordinates for each of the next frames.

5.2.6 Tracking Head Movement: To detect the movements of each individual feature, an algorithm is applied to real-time video clips provided by the camera for frame-by-frame analysis. It is determined how many facial features there are and where they are located initially. The memory contains the features' initial configuration. The difference between the feature's current and initial locations is then determined for the chosen feature, which in this case is the tip of the nose. After then, the average of all the discrepancies is determined. In this way, as the head rolls, the tracker notices a tiny movement.

5.3 HARDWARERUNNING

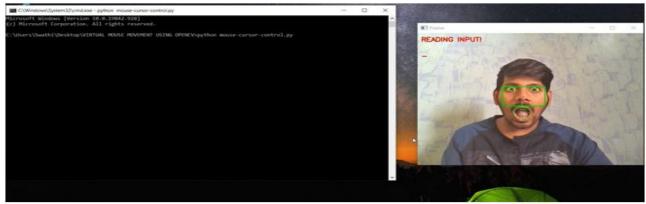
This article is required minimum hardware. Camera, infrared LEDs, and a Laptop. The purpose of this article is to achieve complete functionality of the mouse, just by the movement of the eye and head.

5.3.1) Camera:In order to deliver good picture quality in improved lighting conditions, this post uses a Logitech webcam to take a photo with an 8MP picture quality. But when there is poor lighting, image quality is likewise poor because the input mechanism is malfunctioning.

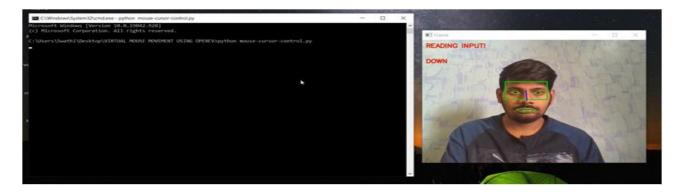
5.3.2) IR LED: A near-infrared (NIR) LED is built within the camera module to illuminate the eye. The iris appears lighter under NIR illumination than it does under visible light, which has the desired result of enhancing the contrast between the pupil and the iris. The camera can record video in the dark, where visible illumination would otherwise impair the wearer's vision, thanks to the use of infrared technology. Because certain IR has a large current and can injure the human eye, we use a resistor here and connect it to the IR to reduce the current.

5.3.3) **Distancefrom thescreent otheuser:** To reliably discern between the various positions of the eye and correctly track the centre, this distance must be optimised. It will be challenging to precisely follow the centre location if this distance is too great because the pupil will move very little throughout the entire screen. Due to the curvature of the eye, if the distance is too close, the eye movement will be excessive.

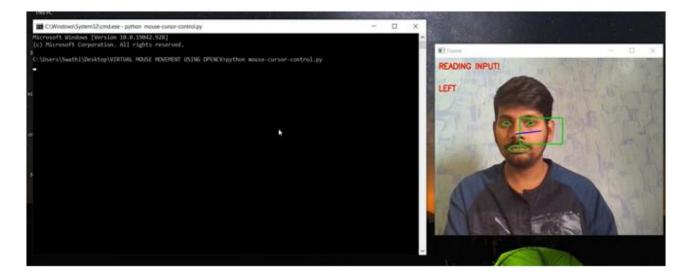
6.RESULTS



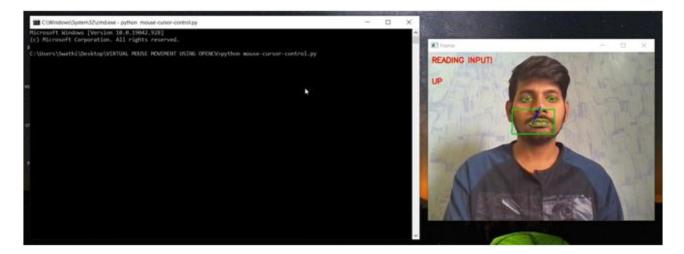
TestCase1fig.,6.1:ActivatingthemouseMovement



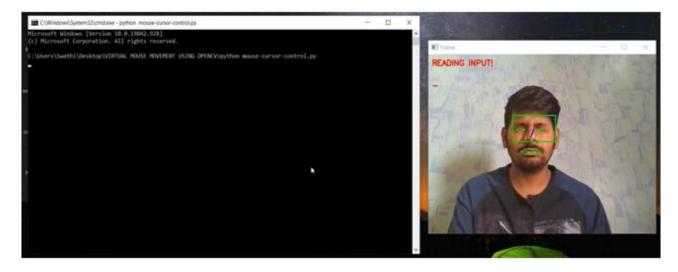
TestCase2fig., 6.2: CursorMovingtowardsdown



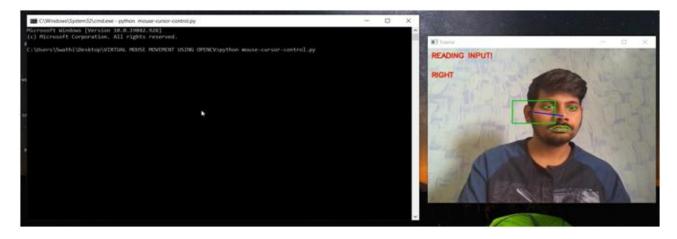
TestCase3fig.6.3:CursorMovingtowards Left



TestCase3fig.6.4:CursorMovingtowards UP



TestCase3fig.6.5:CursorMovingtowards Right



TestCase8fig.,6.6:ChangingtoNormalMode

CONCLUSION&FUTURESCOPE

With the use of simply head and eye movements, we have developed a mechanism to access the mouse cursor on a computer screen. The user can move the mouse pointer as needed and carry out various mouse tasks while viewing head and eye movements recorded by the camera and displayed on the screen. Since the suggested system is feature-based, anyone can utilise it without having to register in advance. The upper limb impaired will particularly benefit from this system.

The system's understanding of how human facial, eye, and nose movements can be used to direct the mouse cursor in all contexts was its primary focus. The system is incredibly user-friendly, especially when used with desktop programmes. It has accuracy and speed that are enough for many real-time applications and that enable disabled persons to participate in a variety of computing tasks.

REFERENCES

- [1] N. Subhash Chandra, T. Venu and P. Srikanth, "A Real-Time Static & Dynamic Hand Gesture Recognition System", *International Journal of Engineering Inventions*, vol. 4, no. 12, August 2015.
- [2]. Abhik Banerjee, AbhirupGhosh and KoustuvmoniBharadwaj, "Mouse Control using a Web Camera based on Color Detection", *IJCTT*, vol. 9, Mar 2014.
- [3]. A. S. Ghotkar and G. K. Kharate, "Hand Segmentation Techniques to Hand Gesture Recognition for Natural Human-Computer Interaction", *International Journal of Human-Computer Interaction*, vol. 3, no. 1, pp. 15-25, 2012.
- [4]. N. Kim and J. Lee, "Towards grip sensing for commodity smartphones through acoustic signature", Proc. ACM Int. Joint Conf. Pervasive Ubiquitous Comput. ACM Int. Symp. Wearable Comput., pp. 105-108, 2017.
- [5].Z. Xu, K. Wu and P. Hu, "Ultrasonic waves based gesture recognition method for smartphone platform", *Computer. Eng. Appl.*, vol. 54, no. 2, pp. 239-245, Jan. 2018.

- [6].C. Yiallourides and P. P. Parada, "Low power ultrasonic gesture recognition for mobile handsets", Proc. IEEE Int. Conf. Acoust. Speech SignalProcess. (ICASSP), pp. 2697-2701, May 2019.
- [7]. Zhengjie Wang, YushanHou, Kangkang Jiang, Wenwen Dou, Chengming Zhang, Zehua Huang, et al., "Hand Gesture Recognition Based on Active Ultrasonic Sensing of Smart phone: A Survey", *Digital Object Identifier*.
- [8]. Neethu. P.S Angel, "Real-Time Static & Dynamic Hand Gesture Recognition", *International Journal of Scientific & Engineering Research*, vol. 4, no. 3, March 2013.
- [9]. J.L. Raheja, A. Chaudhary and K. Singal, "Tracking of Fingertips and Centre of Palm using KINECT", proceedings of the 3rd IEEE International Conference on Computational Intelligence Modelling and Simulation, 2011.
- [10]. Monika Deswal and Neetu Sharma, "A Fast HSV Image Color and Texture Detection and Image Conversion Algorithm", *International Journal of Science and Research (IJSR)*, vol. 3, no. 6, June 2014.
- [11]. Sajjad Ur Rahman, ZeenatAfroze and Mohammed T Areq, "Hand Gesture Recognition Techniques For Human Computer Interaction Using OpenCv", *International Journal of Scientific and Research Publications*, vol. 4, no. 12, December 2014.
- [12]. RashmiAdatkar, Ronak Joshi, MehulJani and PrashantKarn, "Virtual Mouse", *Imperial Journal of Interdisciplinary Research (IJIR)*, vol. 3, no. 4, 2017.
- [13].using Hand Gesture Recognition", InternationalJournal of Engineering Sciences & Research Technology,ISSN:2277- 9655,March 2014.
- [14] ShanyJophin, Sheethal M.S, Priya Philip, T M Bhruguram, "Gesture Based Interface Using Motion and Image Comparison", International Journal of Advanced Information Technology (IJAIT) Vol. 2, No.3, June 2012.
- [15] Abhik Banerjee, AbhirupGhosh, KoustuvmoniBharadwaj, HemantaSaik, Mouse Control using a Web Camera based on ColourDetection", International Journal of Computer Trends and Technology (IJCTT) –volume 9 number 1, ISSN:2231-2803, March 2014.
- [16] S.SadhanaRao, "Sixth Sense Technology", Proceedings of the International Conference on Communication and Computational Intelligence– 2010, pp.336-339.

- [17] Game P. M., Mahajan A.R,"A gestural user interface to Interact with computer system ", International Journal on Science and Technology (IJSAT) Volume II, Issue I, (Jan.- Mar.) 2011, pp.018 – 027
- [18] Abhik Banerjee, AbhirupGhosh, KoustuvmoniBharadwaj," Mouse Control using a Web Camera based on Color Detection",IJCTT,vol.9, Mar 2014.
- [19] Angel, Neethu.P.S, "Real Time Static & Dynamic Hand Gesture Recognition", International Journal of Scientific & Engineering Research Volume 4, Issue3, March-2013.
- [20] Q. Y. Zhang, F. Chen and X. W. Liu, "Hand Gesture Detection and Segmentation Based on Difference Back-ground Image with Complex Background," Proceedings of the 2008 International Conference on Embedded Soft-ware and Systems, Sichuan, 29- 31 July 2008, pp. 338-343
- [21] A. Erdem, E. Yardimci, Y. Atalay, V. Cetin, A. E. "Computer vision based mouse", Acoustics, Speech, and Signal Processing, Proceedings. (ICASS). IEEE International Conference, 2002
- [22] Hojoon Park, "A Method for Controlling the Mouse Movement using a Real Time Camera", Brown University, Providence, RI, USA, Department of computer science, 2008
- [23] Chu-Feng Lien, "Portable Vision-Based HCI A Real-time Hand Mouse System on Handheld Devices", National Taiwan University, Computer Science and Information Engineering Department
- [24] Kamran Niyazi, Vikram Kumar, SwapnilMahe, SwapnilVyawahare, "Mouse Simulation Using Two Coloured Tapes", Department of Computer Science, University of Pune, India, International Journal of Information Sciences and Techniques (IJIST) Vol.2, No.2, March 2012
- [25] K N. Shah, K R. Rathod and S. J. Agravat, "A survey on Human Computer Interaction Mechanism Using Finger Tracking".
- [26] P Ramprakash, M Sakthivadivel, N Krishnaraj, J Ramprasath. "Host-based Intrusion Detection System using Sequence of System Calls" International Journal of Engineering and Management Research, Vandana Publications, Volume 4, Issue 2, 241-247, 2014
- [27] N Krishnaraj, S Smys." A multihoming ACO-MDV routing for maximum power efficiency in an IoT environment" Wireless Personal Communications 109 (1), 243-256, 2019.
- [28] N Krishnaraj, R Bhuvanesh Kumar, D Rajeshwar, T Sanjay Kumar, Implementation of energy aware modified distance vector routing protocol for energy efficiency in wireless sensor

networks, 2020 International Conference on Inventive Computation Technologies (ICICT),201-204

- [29] Ibrahim, S. Jafar Ali, and M. Thangamani. "Enhanced singular value decomposition for prediction of drugs and diseases with hepatocellular carcinoma based on multi-source bat algorithm based random walk." Measurement 141 (2019): 176-183. <u>https://doi.org/10.1016/j.measurement.2019.02.056</u>
- [30] Ibrahim, Jafar Ali S., S. Rajasekar, Varsha, M. Karunakaran, K. Kasirajan, Kalyan NS Chakravarthy, V. Kumar, and K. J. Kaur. "Recent advances in performance and effect of Zr doping with ZnO thin film sensor in ammonia vapour sensing." GLOBAL NEST JOURNAL 23, no. 4 (2021): 526-531. https://doi.org/10.30955/gnj.004020 , https://journal.gnest.org/publication/gnest_04020
- [31] N.S. KalyanChakravarthy, B. Karthikeyan, K. Alhaf Malik, D.BujjiBabbu, K. NithyaS.Jafar Ali Ibrahim, Survey of Cooperative Routing Algorithms in Wireless Sensor Networks, Journal of Annals of the Romanian Society for Cell Biology ,5316-5320, 2021
- [32] Rajmohan, G, Chinnappan, CV, John William, AD, ChandrakrishanBalakrishnan, S, AnandMuthu, B, Manogaran, G. Revamping land coverage analysis using aerial satellite image mapping. Trans Emerging Tel Tech. 2021; 32:e3927. https://doi.org/10.1002/ett.3927
- [33] Vignesh, C.C., Sivaparthipan, C.B., Daniel, J.A. et al. Adjacent Node based Energetic Association Factor Routing Protocol in Wireless Sensor Networks. Wireless PersCommun 119, 3255–3270 (2021). https://doi.org/10.1007/s11277-021-08397-0.
- [34] C ChandruVignesh, S Karthik, Predicting the position of adjacent nodes with QoS in mobile ad hoc networks, Journal of Multimedia Tools and Applications, Springer US, Vol 79, 8445-8457,2020