Investigating Fibre Reinforced Concrete's Strength, Flexibility, and Longevity

Ankit Negi

Department of Civil Engineering, Graphic Era Hill University, Dehradun, Uttarakhand, India 248002

Article Info Page Number: 617-625 Publication Issue: Vol. 71 No. 2 (2022) Article History Article Received: 25 December 2021	Abstract: There have been several difficulties with mesh-reinforced lining constructions because to the complex tunnelling circumstances and varying technical requirements. Thereafter, steel fiber reinforced concrete (SFRC) is promoted as a trustworthy replacement for mesh- reinforced linings. In this study, we take a look at the components and typical characteristics of SFRC. Cracks or structural failures in mesh- reinforced linings are summarized, and contemporary difficulties in this field are discussed. Tunnel linings made from SFRC are discussed, along with the benefits of doing so. In addition, the performance of SFRC in tunnel lining applications is reviewed, along with various design considerations and practical instances. The evaluation found that SFRC lining had a favourable impact on limiting rock movement, decreasing lining pressure, and ensuring both global and local support structure integrity. The study provides useful information for advancing the use of SFRC Keywords: Steel Fiber Reinforced Concrete, Mesh-Reinforced, Tunnel
•	
Article Received: 25 December 2021 Revised: 20 January 2022 Accepted: 24 February 2022	Keywords: Steel Fiber Reinforced Concrete, Mesh-Reinforced, Tunnel linings

Introduction

Throughout the last few decades, concrete has earned a reputation as a durable material.preferred method of using steel fabrications for producing structural parts [1,2] in building projects. In the tunneling industry, concrete is often used as a ground support with other materials including steel arches, steel mesh, and anchors to help keep newly dug tunnels and caverns stable [2-4]. Shotcrete's use as a lining material has increased in recent years, mostly because to New Austrian techniques"NATM" refers to the New Approach to Tunneling in Tunnel Engineering [5,6]. The cement mixture is pumped via an enclosed, highpressure system. a piping system, and finally sprayed onto the rock face to create a shell [7] to support the structure. Although mesh-reinforced linings have been put to use in a variety of applications, their poor deformability, susceptibility to fractures, and brittle failure continue to limit their potential. The concrete linings' slow but steady degradation compromises the support structure's ability to keep the tunnel upright [8]. More and more tunnels are being dug through increasingly challenging geological terrain, which not only necessitates greater loadbearing capacities of the mesh-reinforced linings, but also increases the risk of various geohazards like extreme deformation, water leakage, and lining cracks. The use of fibers in concrete modification is crucial since they may boost the material's mechanical qualities. Pliability, toughness, and longevity of concrete [9]. Currently, The most common kind of fiber-reinforced concrete is SFRC. Steel fiber (SF) incorporation has been shown to be beneficial in fractures, allowing for greater crack-resistance in an otherwise brittle material.

Nonetheless, SFRC has a better behavior and resistance to fatigue after strain peak. In particular, SF can: (1) increase the ductility, toughness, flexural strength, and shear strength of cementitious materials; (2) absorb energy, bridge cracks, transmit load, and prevent crack expansion and integration when external loads are applied to SFRC; (3) decrease the shrinkage, creep, and permeability of concrete; and (4) increase the fatigue, impact, and explosion resistance of concrete.Mesh-reinforced linings may fail to fulfill the stability needs, which is a major problem for tunnels constructed in soft rocks or compressing earth. Impossible to achieve without sacrificing time is a higher degree of concrete strength or a thicker shotcrete liner. With the use of discrete fibers in place of steel mesh, SFRC lining is a practical choice due to its increased load-bearing capability and performance. This not only saves time during construction but also decreases stress by eliminating the possibility for concentration caused by the shadow cast by steel mesh on uneven rock masses. Because of its bonding action, SFRC is a practical option for maintaining tunnel stability in rock that has been fragmented [10]. SFRC linings are now being used as main support and permanent lining in tunnels [11]. A single layer of SFRC lining of a certain thickness is adequate to guarantee tunnel stability under optimal geological conditions [12]. To reduce lining thickness and excavated cross-sectional area. These evidences show that the widespread use of SFRC as structural components greatly benefits tunnel linings[13]. In light of this, this research examines the components and characteristics of SFRC and goes into detail on the potential for cracking and failure in the mesh-reinforced linings. to construct the tunnel linings out of SFRC. The advantages, design considerations, and application performance of SFRC are outlined to encourage its use in tunnel linings.

Fibre Reinforced Concrete (FRC)

Concrete is fragile and has a low tension strength. The idea of incorporating fibers into building materials in order to enhance their performance dates back centuries. Straw was used to reinforce clay bricks, horse hair was used to strengthen plaster, and asbestos was used to strengthen pottery. Reinforced concrete (also known as reinforced concrete) is concrete that has been strengthened and made more flexible by the use of continuous reinforcement. Fibres introduced in a more discrete fashion into ordinary or concrete columns may provide a better option. Fibre Reinforced Concrete (FRC) has been steadily evolving since the 1960s. When fibers are added to concrete, the mixture becomes homogenous and isotropic. The random orientation of the fibers in concrete activates when a fracture forms, stopping the crack from growing and increasing the material's strength and ductility. The inherent fragility of plain concrete is due to the occurrence of tiny fractures at the mortar-aggregate contact. Adding fibers to the mixture helps remedy the weakness [15]. The fibers aid in load transmission at the microscopic fissures therein. Fibre Reinforced Concrete is a kind of this concrete (FRC). Because of the reinforcement provided by the random distribution of short, discontinuous, and discrete fine fibers of a predetermined shape, FRC or mortar is essentially a composite material consisting of standard concrete or mortar. It is a distinct kind of concrete in which the cement-based matrix is strengthened by the sharing of fibers either in a predetermined pattern or at random. Depending on the shape of the fibers and the intended use, the volume of fibers added to regular concrete may range from 1% to 2%. As a fractures arrester, the

fiber in the cement-based matrix prevents defects from propagating under stress to cracks that ultimately lead to failure. Matrix advancements may be achieved by the suppression of fracture propagation from internal defects. Both mortar & concrete are two-phase composite systems, with relatively rigid aggregate particles contained in a mushy brittle matrix that provides the composite with its stiffness and stability. Fibre reinforcing of the cement matrix is seen in the behavior of mortar and concrete.

Literature Review

Xiuling_Wang et.al, (2021) There have been several difficulties with mesh-reinforced lining constructions because to the complex tunnelling conditions and varying technical requirements. After that, steel fiber reinforced concrete (SFRC) may be used instead of mesh-reinforced linings without compromising on strength. In this study, we take a look at what makes up SFRC and its usual features. Current issues for mesh-reinforced linings are explored, and the primary causes of fractures or structural failures in mesh-reinforced linings are reviewed. The benefits of implementing SFRC into the tunnel linings' actualization are also underlined. In addition, we describe key design factors and several real-world examples of SFRC's successful use in tunnel linings. Our analysis verified the beneficial impact of SFRC lining on minimizing lining pressure, minimizing rock displacement, and ensuring both global and local support structure stability. The study provides useful information for advancing the use of SFRC in tunnel linings.

S. H. Diab et.al.,(2020) The idea that concrete mixes should be designed with a specific strength in mind is deceptive now that more advanced materials are available. Because of the increased leeway in material choice and mix proportions afforded by performance-based design, this approach is gaining traction worldwide. The purpose of this research was to examine the feasibility of lowering the corrosion risk of fiber-reinforced concrete by increasing its electric resistivity. The employed fibers' physical characteristics, electrical conductivity, and combination components were the most important factors. Steel fiber and nonconductive fibers were both taken into account (i.e., polypropylene and nylon). These fibers were added to both silica fume- and silica-free concrete.

Mohammad Khawaji et.al.,(2020) In this experiment, the impacts of the inexpensive carbon-based nanomaterial edge-oxidized graphene oxide (EOGO) on the fresh and hardened characteristics of conventional portland cement concrete (PCC) and fiber-reinforced concrete (FRC) are examined (FRC). Concrete's workability is enhanced when EOGO is added to the mix. To remedy the poor workability of FRCs without sacrificing the mechanical advantage provided by EOGOs, the latter were mixed into the material as an additive. In this research, we compared two different kinds of fiber: basalt fiber (BF) and steel fiber (SF). To begin, 0.1% of the BF by volume was added to the basalt FRC (BFRC) mixture, or 0.05% of EOGO by cement weight. Second, having the BFRC outcomes in mind, steel FRC (SFRC) mixtures containing 1.0% SF by the concrete volume were used to include EOGO at a concentration of 0.1%.

Ali Osman Ates et.al.,(2019) Reinforced concrete members' strength and ductility may be improved by using the external jacketing technique, which employs cement-based matrices and textile reinforcement. In this experiment, low-strength concrete prisms were externally jacketed with glass fiber-reinforced mortar (GFRM) with and without basalt textile reinforcement. The cement-based matrix was applied to the surface of the specimen using a novel spraying approach. A vast number of concrete prisms with five distinct cross-section geometries were examined (circular, square, and rectangular, with cross-sectional aspect ratios of 1.5, 2, and 3). In the conclusion, the tests validated the efficacy of the suggested retrofit procedure in improving the functionality of low-strength concrete components. Where there is restricted access to the structural parts that will be modified, the spraying approach is a viable and realistic option. Predictions of the retrofitted specimens' peak strength and ultimate stresses are also offered, along with a straightforward analysis method based on the effectively constrained concrete area idea.

Split tensile strength

A cylinder with a vertical split in its diameter may be used to calculate the concrete's tensile strength. It is an indirect way of measuring concrete's tensile strength. A concrete specimen's tensile strength is measured by its ability to withstand the tensile strength of concrete is crucial when constructing structures since concrete is a material that is weak under tension. There are two ways to determine the tensile strength of concrete: the "Direct Way" and the "Indirect Method." As the direct approach entails challenges with specimen retention in the testing equipment, it is not preferable for determining the specification tensile strength of concrete specimen. With the indirect approach, tensile strains in concrete are allowed to accumulate before the specimen is subjected to a compressive force that causes failure. Tensile strength in concrete is measured by the amount of tensile stress that may be applied to a specimen before it breaks, and one indirect way is the split test. In order to do this check, IS 5816-2018 must be validated.

Flexural strength

Flexural strength, often called modulus of rupture, is the force an object can endure before breaking or permanently deforming. Flexural strength is related to bending criteria by the use of the three-point loading method. Flexural strength [1] is the stress in such a material just before it breaks in a flexure test, also known as the rupture modulus, rupture bend strength, or the strength of the transverse rupture.

With a perfectly homogenous material, the flexural strength would be equal to the tensile strength. In reality, most materials include flaws, either minor or big, that concentrate pressures locally and lead to a point of failure. If the fibers at the material's edges are defect-free, the flexural strength will be determined by the integrity of those fibers alone when the material is bent. The material will break when the weakest fiber achieves its limiting tensile stress if it is exposed to just tensile pressures, but it will fail uniformly if only compressive forces are applied. As a result, flexural strengths of the same material tend to be greater than

tensile values. On the other hand, tensile strength may be greater than flexural strength in a homogenous material with just surface flaws (such as scratches). In the absence of any faults, it is obvious that a bending force less than the equivalent tensile force would cause the material to fail. The failure stress caused by each force is equal and proportional to the material's strength. The IS 516-2018 governs this particular evaluation.

Stress-Strain Behaviour of Companion Specimens

Table 1 displays the findings of a comprehensive experimental study of the stress-strain properties of concrete reinforced with a variety of fiber materials.

÷								
	Stress		STRAIN (10 ⁻⁵)					
	in <u>MPa</u>	PC	SFRC	BFRC	SIFRC.	HFRC 1	HFRC 2	
	0	0	0	0	0	0	0	
	1.45	5.22	2.17	3.8	4.23	2.17	2.25	
	2.45	9.07	6.18	7 Char	t Area	6.12	5.14	
	4.12	19.45	15.85	16.85	13.46	15.68	12.63	
	5.55	28.63	24	23.17	21.14	20.46	19.67	
	7.02	39.63	33.32	36.36	32.67	31.67	28.33	
	8.47	63.8	43.33	59	58.15	40.67	39.62	
	9.12	60.45	60.45	60.1	61.44	58.45	54.45	
	10.36	94.38	75	82.67	85.67	72.33	71.33	

Table 1 Stress Strain behaviour of companion specimens

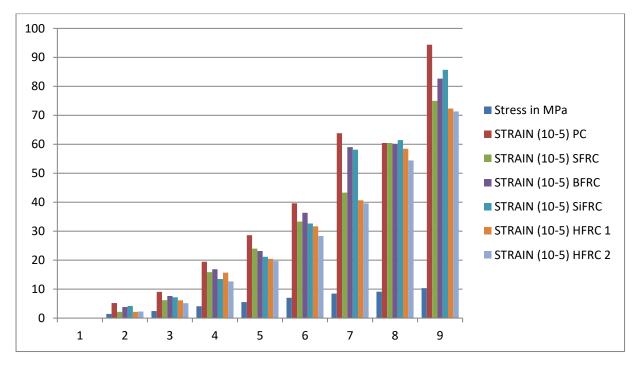


Table 2.Results of Mechanical Properties

Vol. 71 No. 2 (2022) http://philstat.org.ph

Extensive experimental examination into the mechanical strength properties of concrete augmented with various fibre materials was conducted, and the findings are reported. Strength of concrete, split tensile strength, flexural modulus, and modulus of elasticity were among the experiments used to investigate concrete's basic mechanical characteristics. The table below displays the results of the mechanical property tests conducted on the PC, SFRC, BFRC, SiFRC, HFRC 1, and HFRC 2 mixtures after 28 days of curing. 2

Composition	PC	SFRC	BFRC	SiFRC	HFRC	HFRC
composition	10	SPRC	Brice	SIFIC	1	2
Cube Compressive	39.78	38.45	42.68	44.47	52.13	53.30
Strength in N/mm ²						
Cylinder Compressive	37.55	40.44	34.53	38.75	43.13	41.56
Strength N/mm ²						
Split Tensile Strength	3.25	4.25	4.22	4.38	5.22	5.42
N/mm ²						
Flex ural Strength N/mm ²	5.89	8.52	6.45	7.65	9.72	9.65
Modulus of Elasticity	29.89	39.63	36.23	36.54	43.0	41.0
GPa						

Table 2 Mechanical Properties of various proportions

Results of Durability Properties

In-depth experimental examination of the durability properties of concrete reinforced with various fibre materials was conducted, and the findings are reported here. Tables 3 and 4 detail the impact of hybrid fibers on weight loss and compressive strength in response to acid, sulphate, and chloride assaults, respectively. Table 5 displays the water-absorption percentages for the different mixtures.

÷					
		Percentage	Percentage	Percentage	Percentage
		of weight	of weight	of weight	of Weight
	Compositions	loss in	Gain in	loss in	loss in
		Sulphate	Chloride	Acid	Alkaline
		Attack	Attack	Attack	Attack
	PC	1.61	1.42	2.6	1.45
	SFRC	1.42	1.21	2.15	1.03
	BFRC	1.01	1.04	2.01	1.26
	SiFRC	1.22	1.26	2.24	1.24
	HFRC 1	0.935	0.82	1.45	0.92
	HFRC 2	0.82	0.78	1.52	0.91

Table 3 Weight losses in various test	Table	3 Weight	t losses in	various	tests
---------------------------------------	-------	----------	-------------	---------	-------

Mathematical Statistician and Engineering Applications ISSN: 2326-9865 DOI: https://doi.org/10.17762/msea.v71i2.2143

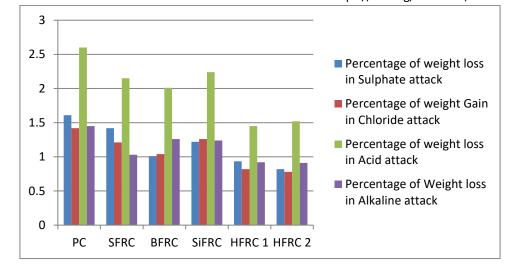
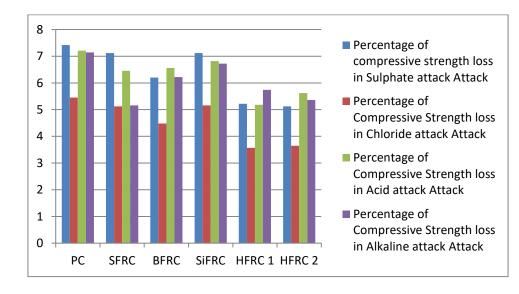


Table 4 Compressive strength losses in various tests

+	_	_	_	_
	Percentage	Percentage	Percentage	Percentage
	of	of	of	of
Compositions	compressive	Compressive	Compressive	Compressive
compositions	strength loss	Strength loss	Strength loss	Strength loss
	in <u>Sulphate</u>	in Chloride	in Acid	in Alkaline
	Attack	Attack	Attack	Attack
PC	7.42	5.45	7.21	7.14
SFRC	7.12	5.12	6.45	5.16
BFRC	6.2	4.48	6.56	6.22
SiFRC	7.12	5.16	6.82	6.72
HFRC 1	5.22	3.57	5.18	5.74
HFRC 2	5.12	3.65	5.62	5.36



Vol. 71 No. 2 (2022) http://philstat.org.ph

Conclusion:

Most concrete ultimately cracks; tunnel linings, in particular, crack often and severely for a variety of reasons. Coatings' mechanical properties, in particular their residual strength after cracking, benefit from the addition of SFs. Fiber-reinforced concrete linings for tunnels have increased resistance to external pressures and reduced structural spalling caused by concrete shrinkage. SFRC may be useful for repairing mesh-reinforced linings that have developed flaws such as cracks or splits. The problems and causes of breaking in mesh-reinforced linings are investigated in this study. Primary component and long-term lining are the two most common applications for SFRC linings. The essential constitution of SFRC is also discussed, along with its typical makeup and defining features. Tunnels lined with SFRC are touted for their mechanical advantages. The advantages of SFRC as a tunnel lining material are systematically compiled here. The design of SFRC tunnel lining makes use of analytical methods, such as models based on elastic-plastic constitutive relations. Notwithstanding the usual computational simulations and experimental verifications the use of theory, fracture mechanics, damage mechanics, and numerical continuum mechanics to the assessment of SFRC performance has the potential to provide useful insights. The constitutive model is being utilized more often in commercial applications for performance evaluation as processing power and software advance. The resistance to static and dynamic stresses shown by SFRC linings. Also, the quantity of fibers, the depth of the spray layer, and the safety of mechanical features should all be thoroughly reviewed as part of investment backup plans. improving worldwide stability, fracture resistance, and bearing capacity while decreasing lining pressure and rock displacement. Thus, SFRC coatings are recommended.

References

- Wang, X., Fan, F., Lai, J., & Xie, Y. (2021). Steel fiber reinforced concrete: A review of its material properties and usage in tunnel lining. Structures, 34, 1080–1098. <u>https://doi.org/10.1016/j.istruc.2021.07.086</u>
- Diab, S. H., Soliman, A. M., & Nokken, M. (2020). Performance-Based Design for Fiber-Reinforced Concrete: Potential Balancing Corrosion Risk and Strength. Journal of Materials in Civil Engineering, 32(2). https://doi.org/10.1061/(asce)mt.1943-5533.0003037
- Khawaji, M., Cho, B. H., Nam, B. H., Alharbi, Y., & An, J. (2020). Edge-Oxidized Graphene Oxide as Additive in Fiber-Reinforced Concrete: Effects on Fresh and Hardened Properties. Journal of Materials in Civil Engineering, 32(4), 04020028. <u>https://doi.org/10.1061/(asce)mt.1943-5533.0003092</u>
- Ates, A. O., Khoshkholghi, S., Tore, E., Marasli, M., & Ilki, A. (2019). Sprayed Glass Fiber–Reinforced Mortar with or without Basalt Textile Reinforcement for Jacketing of Low-Strength Concrete Prisms. Journal of Composites for Construction, 23(2). https://doi.org/10.1061/(asce)cc.1943-5614.0000922
- Isojeh, B., El-Zeghayar, M., & Vecchio, F. J. (2019). Numerical Analysis of Reinforced Concrete and Steel-Fiber Concrete Elements under Fatigue Loading. Journal of Structural Engineering, 145(11). <u>https://doi.org/10.1061/(asce)st.1943-541x.0002349</u>

- Yu, Z., Huang, Q., Li, F., Qin, Y., & Zhang, J. (2019). Experimental Study on Mechanical Properties and Failure Criteria of Self-Compacting Concrete under Biaxial Tension-Compression. Journal of Materials in Civil Engineering, 31(5), 04019045. <u>https://doi.org/10.1061/(asce)mt.1943-5533.0002675</u>
- Gorospe, K., Booya, E., Ghaednia, H., & Das, S. (2019). Strength, Durability, and Thermal Properties of Glass Aggregate Mortars. Journal of Materials in Civil Engineering, 31(10). <u>https://doi.org/10.1061/(asce)mt.1943-5533.0002884</u>
- Siad, H., Lachemi, M., Ismail, M. K., Sherir, M. A. A., Sahmaran, M., & Hassan, A. A. A. (2019). Effect of Rubber Aggregate and Binary Mineral Admixtures on Long-Term Properties of Structural Engineered Cementitious Composites. Journal of Materials in Civil Engineering, 31(11), 04019253. <u>https://doi.org/10.1061/(asce)mt.1943-5533.0002894</u>
- Mousa, S., Mohamed, H. M., & Benmokrane, B. (2019). Cracking and Crack Control in Circular Concrete Bridge Members Reinforced with Fiber-Reinforced Polymer Bars. Journal of Bridge Engineering, 24(1), 04018108. <u>https://doi.org/10.1061/(asce)be.1943-5592.0001335</u>
- Ismail, M. K., Hassan, A. A. A., & Lachemi, M. (2019). Performance of Self-Consolidating Engineered Cementitious Composite under Drop-Weight Impact Loading. Journal of Materials in Civil Engineering, 31(3). <u>https://doi.org/10.1061/(asce)mt.1943-5533.0002619</u>
- Buasiri, T., Habermehl-Cwirzen, K., & Cwirzen, A. (2019). State of the Art on Sensing Capability of Poorly or Nonconductive Matrixes with a Special Focus on Portland Cement–Based Materials. Journal of Materials in Civil Engineering, 31(11). https://doi.org/10.1061/(asce)mt.1943-5533.0002901
- Zignago, D., Barbato, M., & Hu, D. (2018). Constitutive Model of Concrete Simultaneously Confined by FRP and Steel for Finite-Element Analysis of FRP-Confined RC Columns. Journal of Composites for Construction, 22(6), 04018064. <u>https://doi.org/10.1061/(asce)cc.1943-5614.0000902</u>
- Zhang, X., Ou, J., & Wu, Z. (2017). Effect of Circumferentially Nonuniform Lateral Tension on Bond Behavior between Plain Round Bars and Concrete: Analytical Study. Journal of Structural Engineering, 143(12). <u>https://doi.org/10.1061/(asce)st.1943-541x.0001903</u>
- Benmokrane, B., Nazair, C., Loranger, M.-A., & Manalo, A. (2018). Field Durability Study of Vinyl-Ester–Based GFRP Rebars in Concrete Bridge Barriers. Journal of Bridge Engineering, 23(12). <u>https://doi.org/10.1061/(asce)be.1943-5592.0001315</u>
- 15. Aslani, F., & Ma, G. (2018). Normal and High-Strength Lightweight Self-Compacting Concrete Incorporating Perlite, Scoria, and Polystyrene Aggregates at Elevated Temperatures. Journal of Materials in Civil Engineering, 30(12). https://doi.org/10.1061/(asce)mt.1943-5533.0002538