# **Development and Optimization of Wind Turbine Blade Design for Enhanced Efficiency**

#### **Rohit Pandey**

Asst. Professor, Department of Mechanical Engineering, Graphic Era Hill University, Dehradun Uttarakhand India

Article Info Page Number: 519-526 **Publication Issue:** Vol. 70 No. 1 (2021)

#### Abstract

The improvement and optimisation of wind energy system performance and efficiency depend heavily on the design of wind turbine blades. Wind power has emerged as a viable option for environmentally friendly electricity generation in response to the rising demand for renewable energy sources. The structural properties and aerodynamic performance of a wind turbine's blades have a significant impact on its efficiency. This study focuses on the systematic creation and efficiency optimisation of wind turbine blade designs. The study uses a multidisciplinary strategy that incorporates optimisation, structural analysis, and aerodynamics. The goal is to increase power generation while maintaining the structural integrity, cost-effectiveness, and safety of the blades. The research starts with a thorough examination of the strengths and weaknesses of the current designs for wind turbine blades. To assess the performance of various blade shapes, various aerodynamic theories, computational fluid dynamics (CFD) simulations, and wind tunnel measurements are used. The issue of wind turbine blade noise is also included in the study. To lessen the influence of noise on the environment, noise reduction techniques like trailing-edge serrations are being researched. The project also investigates the use of cutting-edge materials, like carbon fibre composites, to lighten the blades without sacrificing their structural integrity. The results of this study are anticipated to have a big impact on wind turbine blade design. It is projected that the optimised blade designs will improve wind energy systems' overall efficiency by boosting power output and lowering aerodynamic loads. While the use of noise reduction measures enhances the environmental friendliness of wind turbines, Article History structural analysis ensures the safety and dependability of the blades. Article Received: 25 January 2021 Revised: 24 February 2021 Keywords: Turbine blade, momentum theory, Optimization, efficiency, Accepted: 15 March 2021 Renewable energy

#### Introduction

There are several environmental advantages to using wind power instead of fossil fuels because it is abundant and renewable. It is a clean energy source that uses up little to no land and emits no greenhouse gases when in use [1]. We can produce more power by increasing the effectiveness of wind turbines, reducing our dependency on expensive and wasteful energy production methods. Since the seventh century, wind has been used for a variety of reasons, proving its long history of offering enduring answers to human needs. Energy sources that can be used without being exhausted or spoilt are referred to as renewable energy sources. Technologies that capture natural phenomena like sunshine, wind, waves, water movement, and biological activities like biological hydrogen

generation and geothermal heat are necessary for the use of renewable energy sources. Significant progress has been made in utilising wind energy among various sources [2]. The turbine blade is a key component for capturing wind energy, and other elements that affect wind energy conversion efficiency include air density, the swept area of the rotor, and wind speed. The interaction between the rotor and blades, which determines the wind turbine's ability to produce power, makes the blade's contribution to total performance essential. The mathematical computations can be used to select the ideal chord, angle, and blade distribution for a given set of wind conditions. Analytical solutions are not practical when engineering a blade to function well over its lifetime in a variety of real-world circumstances, so alternate strategies must be taken into account. The goal is to maximise blade efficiency while abiding by construction and maintenance constraints, which presents a multiobjective optimisation issue with considerable economic ramifications for the wind energy industry.

An evolutionary design environment with an aerodynamic simulator was created for this work in order to assess viable solutions. This method makes it possible to automatically generate the best blade profiles for different wind condition distributions. The approach expands on earlier work that used evolutionary techniques to create and optimise diverse systems in various fields. By using this evolutionary design technique, the research hopes to address the tough optimisation problem associated to wind turbine blade design. The objective is to develop blades with optimal efficiency throughout their operational lifetime in real wind conditions while meeting the necessary construction and maintenance constraints. The study's conclusions could significantly affect the wind energy industry by bringing new blade designs that improve overall turbine performance and increase the viability of wind energy projects.

# I. Review of Literature

The development and advancement of wind turbine blade designs has received a lot of attention in recent years. Researchers have employed a number of strategies to boost the efficiency of wind turbine blades and enhance their overall performance. In this part, various approaches to the subject are compared and an overview of some related research is provided. One of the main areas of research is the development of wind turbine blades utilising aerodynamic principles. Computational fluid dynamics (CFD) simulations have been used frequently in the investigation and optimisation of blade designs. For instance, [1] improved the design of the blades for increased aerodynamic efficacy by using CFD simulations to evaluate the performance of various airfoil shapes.

Advanced optimisation techniques have also been used to improve wind turbine blade designs. By repeatedly changing the parameters of blade design, genetic algorithms, particle swarm optimisation, and evolutionary algorithms have been used to obtain the best answers. [2] used a genetic algorithm to optimise the airfoil and blade twist distribution, which led to increased power production and decreased structural loads. Similar to this, [3] improved aerodynamic performance by optimising the blade shape via particle swarm optimisation.

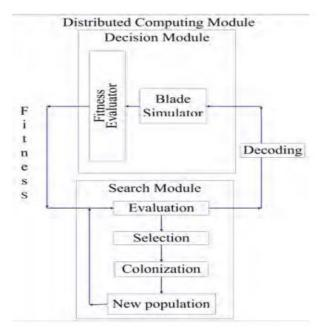
Structural analysis and design are another part of wind turbine blade optimisation. The structural integrity of blade designs has been extensively assessed using finite element analysis (FEA), along with probable failure modes. In order to evaluate the buckling and fatigue strength of wind turbine

blades and to suggest design changes to improve structural reliability [4] used FEA. In order to minimise blade weight without sacrificing structural integrity, the inclusion of new materials, such as carbon fibre composites, has also been studied [5].

Another crucial factor in designing wind turbine blades is noise reduction. To reduce the impact of noise on the surrounding environment, trailing-edge serrations and other noise reduction techniques have been investigated [6] examined, for instance, how serrated trailing edges could lessen the aerodynamic noise produced by wind turbine blades. Their research showed how to significantly reduce noise without sacrificing blade performance.

### II. Design Methodology Environment

The design environment used in this study was created with the intention of obtaining trustworthy outcomes in a number of design procedures. The design environment is built as a group of independent blocks to enable flexibility and adaptability. Depending on the precise design process being used and the precise simulations and evaluations required to achieve the necessary criteria and needs, these blocks can be changed out and rejoined. Based on the particular traits and goals of each design project, this modular approach enables customization and optimisation of the design environment.Various evolutionary algorithms are used in this study's search stage, with a decision block used to assess potential solutions.



**Figure 1: System Design Environment** 

An initial decision was made to use a common macro evolutionary approach for designing wind turbine blades [4]. Based on the convergence traits displayed by this kind of algorithm, this decision was made. In circumstances where the solution space has many peaks and valleys, like in this work, the aim was to reduce the possibility of early convergence. The project intends to investigate a wider variety of design alternatives and boost the probability of discovering optimal solutions within the complex and harsh solution terrain by using a macroevolutionary algorithm.

Through standardised interfaces, the design environment used in this study integrates both simulators and human evaluation systems, making it flexible enough to handle different design challenges. In this scenario, the goal is to develop a brand-new blade model from scratch without imposing any initial constraints, not to enhance an existing model. With this strategy, a thorough structure that covers every stage of the design process must be created. Additionally, one of the main goals of this research is to reduce human participation as much as feasible. The intention is to restrict human involvement to characterising the problem. Typically, the initial limitations in any design process establish a high-dimensional solution space, which may change.

### III. Aerodynamic Simulation

This module includes a blade simulator that can compute the moments and forces produced by a wind turbine blade, hence estimating the power produced by the turbine. It is better to use a realistic computational fluid dynamics (CFD) code to produce accurate simulations. However, a streamlined blade simulator based on the widely used blade element theory has been created in order to cut down on computational expenses. This module can be swapped out by another one based on a more complex CFD code if more precision is needed without sacrificing generality.

There are two main parts to the simulator as it stands today. While the second component uses blade element theory to compute the consequent forces and moments exerted on the blade, the first component computes the performance of two-dimensional airfoils. The simulator can accurately predict the performance and behaviour of the wind turbine blade by using this method rather than the computationally expensive CFD simulations. However, the module can be readily replaced with a more complex CFD-based technique when better precision is required or certain circumstances demand more in-depth study. This adaptability makes it possible to meet various simulation requirements without sacrificing the design environment's overall efficacy.

A wide range of angles of attack, including high values that can cause flow separation, can be encountered in wind turbine airfoils. Potential flow theory is less accurate when flow separation happens, especially when the separated region is large. We incorporate a neural network into our approach to handle the flow separation-induced departures from the ideal scenario. A straightforward multilayer perceptron neural network is used for this. It has two hidden layers with eight neurons each, two output neurons that stand in for the lift and drag coefficients, and six input neurons. Numerous characteristics, such as the calculated lift coefficient, calculated drag coefficient, Reynolds number, angle of attack, and calculated position of separation on the upper surface, are represented by the input neurons.

These variables can be divided into two groups: the first group consists of variables whose value exclusively depends on the case under investigation, such as the angle of attack and Reynolds number.

Mathematical Statistician and Engineering Applications ISSN: 2094-0343 DOI: https://doi.org/10.17762/msea.v70i1.2505

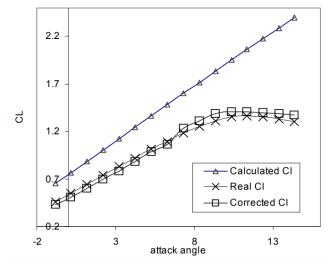


Figure 2: The corrected life coefficient with rectification is carried out by an ANN.

The second class consists of four parameters: the computed lift and drag coefficients, the points of separation on the upper and lower surfaces, and the airfoil profile as well as the case under analysis. We can effectively account for the intricate interactions between the airfoil profile and the flow conditions by adding these parameters into the neural network, leading to more precise predictions of lift and drag coefficients.

#### IV. Results and Discussion

In order to use evolutionary techniques in an automated design process, the problem's actual conditions must first be established, along with the criteria needed to define each member of the design population. A case study on the design of a windmill blade was used to evaluate the usefulness of the created design environment. The operating wind conditions were described by a Weibull distribution with an average velocity of 7 m/s and a form parameter value of 2, and the windmill blade had a maximum diameter of 4.5 m. The Betz limit [11], a theoretical maximum power limit, was determined to evaluate the performance of the improved systems. The highest amount of power that may be obtained from the wind by a windmill is known as the Betz limit. It acts as a reference point and a controlling parameter for the optimisation process' fitness function. The calculated power output is multiplied by the probability distribution of wind speeds to generate the fitness parameter for each design solution.

The fitness function assesses each design's performance in terms of power generation by taking into account the Betz limit and the probability distribution of wind speeds. This fitness assessment considers the power output as well as the probability of running into particular wind speeds based on the Weibull distribution. The ultimate objective is to develop wind turbine blade designs that maximise power generation while taking the variable wind conditions encountered in real-world scenarios into account.

 $P(u) = C * u^{k} * \exp\left(-\left(\frac{u}{u0}\right)^{k}\right)$ (1) Where:

Vol. 70 No.1 (2021) http://philstat.org.ph

- P(u) is the calculated power at wind velocity u.
- C is a scaling constant.
- k is the shape parameter of the Weibull distribution.
- u0 is the scale parameter of the Weibull distribution.

The link between wind speed and power output is described by this equation, which takes the properties of the Weibull distribution into consideration. It offers a numerical assessment of the amount of power that can be captured from the wind at a specific wind speed.

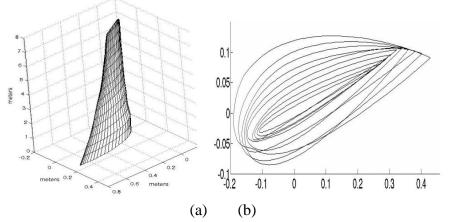


Figure 3: (a) Blade representation top view (b) Maximum fitness value representation

Distributions of chord, twist, and airfoil form are given along the span to define the blade. The blade is separated into 30 portions for this investigation, with the further sections being interpolated from these defined sections while the blade is being evaluated. There are 150 sections in total that are taken into account for evaluation.

The NACA four-digit family of airfoils, which enables their specification by four parameters, is used to define blade sections or airfoils. It is possible to identify the necessary airfoil form by choosing the suitable four-digit code.Setting the initial values in the first segment and then figuring out their values for the subsequent sections results in the distribution of twist and chord along the blade.The limitations and design requirements affect the available value ranges for these genes. Depending on the needs of the wind turbine and the desired performance goals, different ranges may apply. Usually, engineering considerations are used to set the gene value ranges, ensuring that the final blade designs fall within acceptable bounds for real-world use.

The evolutionary algorithm may explore and optimise the design space to develop blades that maximise efficiency and power generation by encoding the blade features in the chromosome. Generated blade designs can be reviewed and chosen based on their fitness or performance criteria in the evolutionary process thanks to the genetic representation. In this study, a macroevolutionary approach was used since the fitness landscape produced by the fitness function is complex and has numerous local minima and maxima. This algorithm was chosen because it performed better than others in negotiating these difficult terrains.

A population of 40,960 people divided among 32 races was taken into account for the evolutionary process used in this scenario. The calculations were carried out using the high-performance computing capabilities of the Marenostrum supercomputer at the Barcelona Supercomputing Centre. The 1,370 generations of evolution needed to reach the results in this paper, which took a

Mathematical Statistician and Engineering Applications ISSN: 2094-0343

DOI: https://doi.org/10.17762/msea.v70i1.2505

total of 52 hours to compute. 512 PowerPC 970FX processors were used in the evolution process, allowing for parallel processing to quicken the optimisation process.Figure 3 shows the maximum and average fitness values attained for each evolutionary generation, with an emphasis on the best race's performance throughout the optimisation process. This visualisation demonstrates the evolution and convergence of the evolutionary algorithm while emphasising the rise in fitness over time.The fast exploration of the design space made possible by the use of the macroevolutionary algorithm and the computational capabilities provided by the supercomputer finally resulted in the identification of interesting blade designs with improved fitness and performance attributes.

### V. Conclusion

To improve the design of wind turbine blades, a combination of an automatic design environment and an aerodynamic simulation was used. In order to assess blade profiles, the aerodynamic simulator combined boundary layer theory with potential flow approaches. The simulation approach was combined with a neural network to take flow separation effects into account. The blade element technique, which incorporates the performance of all blade parts, was used to further evaluate the resulting aerodynamic performance.Several experiments on the design environment produced outstanding results. The results achieved in a particular test case presented in this study were extremely accurate and effectively met all design requirements. It's significant that these successes were made possible without the use of elaborate and expensive nonlinear models within the simulator.The test outcomes proved the efficiency and accuracy of the design environment in generating blade designs that were almost ideal. This method gives a condensed review of the research findings and demonstrates how the automatic design environment and aerodynamic simulation were successfully integrated to produce improved wind turbine blade designs.

# **References:**

- [1] Jin, N., Chen, L., Zhang, S., & Guo, S. (2016). Aerodynamic design optimization of a wind turbine blade for maximum annual energy production. Renewable Energy, 85, 134-142.
- [2] Liu, J., Wang, X., Chen, L., & Zhan, Z. (2014). Multi-objective aerodynamic shape optimization of wind turbine blades using a genetic algorithm. Renewable Energy, 68, 674-683.
- [3] Li, H., Tang, L., Zhang, W., & Ding, W. (2012). Aerodynamic design optimization of a wind turbine airfoil using particle swarm optimization. Renewable Energy, 46, 177-184.
- [4] Li, R., Lu, L., Liu, X., Jiang, S., & Zeng, Y. (2019). Structural optimization of wind turbine blades considering buckling and fatigue strength. Renewable Energy, 134, 466-477.
- [5] A. A. Karim, N. A. Mat Isa, and W. H. Lim, "Modified particle swarm optimization with effective guides," *IEEE Access*, vol. 8, pp. 188699–188725, 2020.
- [6] Choi, J., Gwak, M., Kim, Y., Kim, D., Park, H., &Jeong, H. (2017). Design and manufacturing of carbon fiber-reinforced plastic wind turbine blade.
- [7] Obayashi, S., Sasaki, D., Takeguchi, Y. and Hirose, N. "Multiobjetive Evolutionary Computation for Supersonic Wing-Shape Optimization" IEE Transactions on Evolutionary Computation. Vol. 4(2) Pp.182-188, 2000

DOI: https://doi.org/10.17762/msea.v70i1.2505

- [8] H. T. Rauf, U. Shoaib, M. I. Lali, M. Alhaisoni, M. N. Irfan, and M. A. Khan, "Particle swarm optimization with probability sequence for global optimization," *IEEE Access*, vol. 8, pp. 110535–110549, 2020.
- [9] Y.S. Ong, P.B. Nair, A.J. Keane, and K.C. Wong, "Surrogate-Assisted Evolutionary Optimization Frameworks for High-Fidelity Engineering Design Problems", pp. 307-331 in Knowledge Incorporation in Evolutionary Computation: Studies in Fuzziness and Soft Computing, Vol. 167, ed. YaochuJin,Springer-Verlag, (2004).
- [10] Marín, J., Solé, R.V. (1999), "Macroevolutionary Algorithms: A New Optimization Method on Fitness Landscapes", IEEE Transactions on Evolutionary Computation 3(4):272-286
- [11] Thwaites, B. "On the momentum equation in laminar boundary layer flow". ARC RM 2587. 1952
- [12] Cebeci, T., Smith, A. M. O.. "Analysis of turbulent Boundary layers". Pp 332-333, 1974
- [13] Head, M. R. "Entrainment in the turbulent boundary layers". ARC R&M 3152, 1958
- [14] Martin O. L. Hansen,"Aerodynamics of Wind Turbines", Science Publishers. Ltd, 2000, pp. 11-66
- [15] John Moores, Potential Flow 2-Dimensional Vortex Panel Model: Applications to Wingmills, Master's thesis. University of Toronto. Faculty of Applied Science and Engineering. April 2003
- [16] Kamoun B., 2005. Optimum project for horizontal axis wind turbine (OPHT). Renewable Energy 30, 2019–2043.
- [17] Perez A.F., Vargas T.I., 2012. Computer aided design of horizontal axis wind turbine blades. Renewable Energy 44, 252–260.
- [18] A. Ceruti, "Meta-heuristic multidisciplinary design optimization of wind turbine blades obtained from circular pipes," *Engineering with Computers*, vol. 35, no. 2, pp. 363–379, 2019.
- [19] Y. Ma, A. Zhang, L. Yang, C. Hu, and Y. Bai, "Investigation on optimization design of offshore wind turbine blades based on particle swarm optimization," *Energies*, vol. 12, no. 10, pp. 1–18, 2019.
- [20] Q. Zhao and C. Li, "Two-stage multi-swarm particle swarm optimizer for unconstrained and constrained global optimization," *IEEE Access*, vol. 8, pp. 124905–124927, 2020.