Wind Power Generation Using Magnetic Levitation

Aditya R. Wankhade¹, Nilesh A. Jadhav¹, Chetan E. Kolambe¹, Sandeep V. Raut¹ ¹Department of Mechanical Engineering, AnantraoPawar College of Engineering &

Research, Parvati, Pune (MH)

Article Info	Abstract
Page Number:514-521	The phrase "Levitation" refers to a class of technologies that uses
Publication Issue:	magnetic levitation to force wind turbines with magnets, which otherwise
Vol 71 No. 1 (2022)	propel with axles and bearings. Maglev (derived from magnetic
	levitation) uses magnetic levitation to propel wind turbine for the generation of electricity. The present scenario indicates that the demand
	for electricity is increasing day by day and to meet it many research are
	going on. Electricity generation through renewable energy sources has
	gained attention in the last few decades due to depleting conventional
	energy sources and may help to reduce reliance on fossil fuels. One of the
Article History	rapid growing renewable energy sources in the world is wind energy
Article Received: 02 February 2022	source. With the use of magnetic levitation the efficiency of the wind turbine can be increased and losses minimized. It also increases the life
Revised: 10 March 2022	
Accepted: 25 March 2022	span of the generator. Magnetic Suspension Wind Power Generators,
Publication: 15 April 2022	represent a very promising future for wind power generation.
1 <i>aonoanon</i> : 10 April 2022	Keywords: Wind Power Generation, Magnetic Levitation, Magnets

1.0 INTRODUCTION

Energy is a primary and most universal measure of all kinds of work by human beings and nature. Everything that happens in the world is the expression of flow of energy in one of its forms Energy is an important input in all sectors of a country's economy. The standard of living is directly related to per capita energy consumption. Due to swift increase in the population and standard of living, human beings are facing energy crisis. Conventional sources of energy are increasingly depleted. Hence, Non Conventional Energy Sources have emerged as potential source of energy in India and world at large. Nowadays wind power increasingly attracts interests and its

Utilization has entered a rapid development stage. The wind speeds in most of Asian zone is much lower than 7 m/s, especially in the cities, but the mechanical frictional resistance of existing wind turbines is too big, usually it can't start up when the wind speed is not big enough. This project introduces structure and principle of the proposed magnetic levitation wind turbine for better utilization of wind energy. The principal advantage of a maglev windmill from a conventional one is, as the rotor is floating in the air due to levitation, mechanical friction is totally eliminated. That makes the rotation possible in very low wind speeds.

2.0. LITERATURE SURVEY

During the year 2014-15, the per capita electricity generation in India was 1,010 kWh with total electricity consumption (utilities and non utilities) of 938.823 billion or 746 kWh per capita electricity consumption. Electric energy consumption in agriculture was recorded highest

(18.45%) in 2014-15 among all countries. The per capita electricity consumption is lower compared to many countries despite cheaper electricity tariff in India.

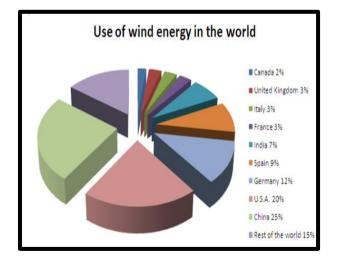


Figure I. - Use of wind Energy

When the mechanical friction is totally eliminated on that condition rotor is floating in the air due to levitation. That makes the rotation possible in wind speeds as low as 1.5 meters per second (m/s).The main drawback of this vertical axis wind turbines is not use for large scale industry because when increase the size of the rotor and also increase the cost [1]. Finding the Capacity factors of the optimum windmill. Long term wind speed data of the sites were used, considered the wind speed is high, the wind turbine size will be a bigger and the capacity factor decreases and vice-versa [2]. Low speed and capacity multi polar synchronous generator system is applied in the Vertical axis windmill because it has low noise, vibration, number of rotation. The generator is produced by a magnetic powder. Magnetic powder core is used for made the stator because less cost. Magnetic powder core has not used for electric tool [3]. The intra-cavity wind energy is developed by vertical axial wind turbine of three hastate windmill. Vertical axial windmill of three hastate is coaxial with the permanent magnet generator has many advantages such as low power consumption, low noise and low cost. Vertical axial windmill of three hastate and closed cavities. It remove the eddy current loss [4].Permanent magnet generator with small scale windmill is increase the electrification ratio. The permanent magnet and the electric machine are 350 Watt brushless direct current motor at rotor. The electric machine is used as electric generator [5]. Wind turbines are used to convert the kinetic energy into mechanical energy. This mechanical energy is used for some task like grinding grain or a generator can convert into kinetic energy. Maglev wind turbines have more advantages than the conventional wind turbines [6]. Vertical low wind speed magnetic levitation wind turbine and the traditional vertical wind turbine is similar but only the traditional mechanical bearings instead of using magnetic bearings this helps to elimination of mechanical friction [7]. Design the maglev vertical axis wind turbine with modified magnetic circuit generator and this analysis is used for test the generating capability of the wind turbine. A dual magnetic surface is attached into the structure through an external mechanical structure to reduce the mechanical oscillation [8]. The all above methods are following drawbacks are not use for large scale industry, magnetic permeability is low and hysteresis loss is large in magnetic powder. To overcome this we have developed another new technology are cost reduction, one time investment, used for both AC and DC applications.

3.0 MAGNETIC LEVITATION PRINCIPLE

Magnetic levitation, maglev or magnetic suspension is a method by which an object is suspended above other with no support other than magnetic field. The electromagnetic force is used to counteract the effect of gravitational force. Magnetic Levitation Magnetic levitation is known as maglev and this phenomenon works on the principle of repulsion characteristics of permanent magnets this technology has been mainly used in the railway industry in the Far East to provide very fast and reliable transportation on magnetic levitation trains and with ongoing research its popularity is increasingly attaining new heights. Neodymium magnet pair is used for magnetic levitation and substantial support can be easily experienced. By placing these two neodymium magnets on top of each other on the same poles for making repulsion on each other the magnetic levitation or repulsion will be strong enough to keep both magnets at a distance away from the each other. Repulsion force or levitation is also used for suspension purpose and its strong to balance the weight of an object depending on the verge (threshold) of the magnets in this project we expects to implements this technology from the purpose of achieving vertical orientation with our rotor as well as axial flux generator.

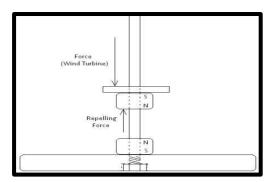


Figure II.-Basic Magnet Placement

4.0 WORKING

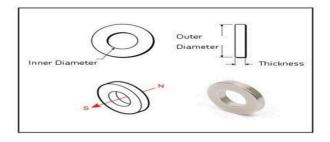
A turbine is used in order to harness the power of the wind into the mechanical power of electricity. The term wind energy is the process of converting wind into a valuable power source. The wind turbine is designed to take the kinetic energy of the wind and turn it into pure mechanical power. The power of the wind can be used in many different ways. The kinetic energy of the wind can be used on a farm for pumping water orgrinding grain. When the natural energy of the wind is transferred to a generator the power is used as electricity for businesses, homes and schools etc. A windturbine resembles the propeller blades. The propeller blades of the turbine rotate because of the moving air. The rotation of thepropellers powers an electric generator and then generator supplies a home with electric current. To simplify the process the wind rotates the blades, the rotation causes a shaft to spin, and the shaft connects to a generator to make electricity. Maglev wind turbine has several advantages over conventional wind turbine. For instant they are able to use winds with starting speed as low as 1.5m/s, also they could operate in winds exceeding 40 m/s. currently the largest conventional wind turbines in the world produce only 5 MW of power. However, one large maglev wind turbine could generate 1 GW of clean power, enough to supply energy to 7, 50,000 homes. It also increases generator capacity by 20% over conventional wind turbine and decreases operational cost by 50%. The maglev wind turbine will be operated for about 500 years, but the wind will blow only intermittently and unpredictably. Therefore, it is necessary to store the electricity produced when the wind is blowing and then release it at a steady rate to maintain a steady supply of electricity to the

consumers hence for this purpose it s can also be used in conjunction with hydroelectricity. An area may have some water but not enough to generate a large amount of electricity continuously. Maglev wind turbines can be installed to pump the water from the lower level reservoir to the upper level reservoir during the night so that there will be enough water to activate the electric generators during the day. Such combination of wind turbine and hydroelectric generation could supply electricity to many towns and cities.

5.0 MAJOR COMPONENTS OF MAGLEV WIND TURBINE

MAGNET

Two ring type or hollow type Neodymium (Ne-fe-B) magnet of diameter 40mm outer and inner diameter is 20mm and 10 mm thickness. Are placed at the shaft by which the required repulsion between the rotor and stator. These magnets are responsible for generating the useful flux that is going to be utilized for the power generation system.



GENERATOR

Generator is a device which converts the mechanical energy into electrical energy. Generator is used for various applications and the most part have similarities that exist between these applications. However the few different presents what is really distinguishes a system operating on motor. With the axial flux generator design, its operability is based on permanents magnets alternator where the concepts of magnets and magnetic field are the dominants factors in this form of generator functioning these generators have air gap surface perpendicular to the air gap generates magnetic fluxes parallel to the axis.

TYPE OF TURBINE

There are many types of turbine used in wind power plant and this wind turbine has two main categories. Horizontal axis turbines (HAWTs) and vertical axis wind turbine (VAWTs). As the name pertains, each turbine is distinguished of their rotor shafts. The former is the more conventional and common type everyone has come to know, while the latter due to seldom usage and experimentation, is quiet unpopular. The HAWTs usually consist of two or three propeller-like blades attached to a horizontal and mounted on the bearings the top of a support tower. When the wind blows, the blades of the turbine are set in motion which drives a generator that produces AC electricity.

For optimal efficiency these horizontal turbines are usually made to point into the wind with the aid of a sensor and a servomotor or a wind turbine application with the vertical axis wind turbines the concepts behinds their operation similar to that of the horizontal designs.

6.0 ADVANTAGES

The biggest advantages of using wind energy, as a power source is that wind is a free, renewable resource. This is a reliable energy supply for the future. This is a power source that is non-polluting and clean. Magnetic levitation is an extremely efficient system for wind energy. It uses the repelling properties of magnets to lift an object off the ground. The benefit of having it floating in midair is that it cuts down on the friction that causes so much inefficiency in the traditional windmill

7.0. APPLICATIONS

The demand for electric power from regional power grids is not constant, but varies substantially with time. Typically, power demand is low during the night time, increasing substantially during the day. Most of the time, electrical grids experience two distinct peak demand periods, the first in the morning and the second in the afternoon. It would be expensive and technically difficult to have coal and nuclear power plants go up and down in power output to meet the fluctuating load demand. The cost of wind generation of electricity using maglev technology is once seen as prohibitive, but is now becoming more competitive. Wind energy can be used to generate electrical power that could be stored for introduction into the power grid as needed.

8.0 CONCLUSION

As per the project concept the future scope is to save depleting fossil fuels and use maglev technology in generating power even in residential areas as it is cost effective, less spacious, efficient and practical. Sustainable generation of electric power is the key to realizing the vision of a world free from dependency on fossil fuels – the challenge is to ramp up the production of electricity to a level that can begin to approach the energy we get from burning coal and oil, without the perceived dangers of going nuclear. If large scale maglev wind turbines can supply vast amount of electricity at economic cost then the advance of maglev wind turbine is a very timely developed. It plays a major role in the development of world. Magnetic levitation is an important development to reduce stress from the mechanical load on the wind turbine.

ACKNOWLEDGEMENT

We would like to express our sincere gratitude to Dr. Pradeep J. Awasare (Adjunct Professor), Er. AtulMarathe(Innovation Club Member) for their invaluable guidance and support throughout the research process. We also wish to thank Dr. Sunil B. Thakare (Principal, APCOER, Pune) for their support. Finally, we are grateful to all of the research participants who generously gave their time and effort to this project.

REFERENCES

- 1. Minu John, Rohit John, Syamily P,S, and Vyshak P.A. "Maglev Windmill", International Journal of Research in Engineering and Technology (IJEIT)Volume 3,Issue 1,May 2014.
- 2. Dhabliya, M. D. (2018). A Scientific Approach and Data Analysis of Chemicals used in Packed Juices. Forest Chemicals Review, 01–05.
- Dhabliya, D. (2021a). AODV Routing Protocol Implementation: Implications for Cybersecurity. In Intelligent and Reliable Engineering Systems (pp. 144–148). CRC Press.

- 4. Dhabliya, D. (2021c). Designing a Routing Protocol towards Enhancing System Network Lifetime. In Intelligent and Reliable Engineering Systems (pp. 160–163). CRC Press.
- 5. Ziyad M. Salameh, Irianto Safari." Optimum Windmill-Site Matching", IEEE Volume 7, Issue 4, December 1992.
- 6. KatsunoriSoejima, Tsuyoshi Higuchi, Takashi Abe and Tadashi Hirayama." Development of Magnetic Powder Type Synchronous Generator System for Vertical Axis Windmill".
- 7. Lei SONG, ZongXiao YANG, ShuQi HOU, RuiTao DENG and ShuLing jt." Development of Vertical Axial Wind Turbine driven by Three Hastate Windmill and Permanent Magnet Generator", July 2010.
- 8. B.DwisenoWihadi, Y.B. Lukiyanto."Permanent Magnet Motors Used for Optimum Electric Generating from Small Windmill", IEEE, 2015.
- 9. Dinesh N Nagarkar, Dr.Z.J.Khan." Wind Power Plant Using Magnetic Levitation Wind Turbine", International Journal of Engineering and Innovative Technology (IJEIT) Volume 3, Issue 1, July 2013.
- 10. Huachun Wu, Ziyan Wang Yefa Hu." Study on Magnetic Levitation Wind Turbine for Vertical Type and Low Wind Speed", IEEE, 2010.
- 11. Aravind CV, kamalinni, TaySC, Jagadeeswaram A and RN Firdaus."Design Analysis of MAGLEVVAWT with Modified Magnetic Circuit Generator"IEEE2011.
- 12. Ashish R. Pawar, "Roof Crash Simulation of Passenger Car for Improving Occupant Safety in Cabin" in Elsevier Journal
- 13. Ashish R. Pawar, "Design and Development: A Simulation Approach of Multi-Link Front Suspension for an All-Terrain Vehicle", SAE Technical Paper, SIAT 2021
- 14. Aditya Pawar, AniketWanjale, HarshalWanjale, YashSathe, Ashish R. Pawar, "Static Structural Analysis & Optimization Of Driver Cabin Mounting Bracket Of Heavy Commercial Vehicle", Journal of Analysis & Computation (IJAC, UGC), Volume XV Issue VI, June 2021 ISSN: 0973-2861, pp. 111-124
- 15. Siddharth P. Patil, Saurabh R. Birwatkar, Pranil D. Phadke, Karan R. Pawar, Ashish R. Pawar, "Static Structural Analysis & Topology Optimization Of Automotive Track Control Arm For Light Passenger Vehicle", Journal of Analysis & Computation (IJAC, UGC), Volume XV Issue VI, June 2021 ISSN: 0973-2861, pp. 91-100
- 16. Sandhya R. More, Ganesh E. Kondalkar, Ashish R. Pawar, "Crash Analysis Of A Conformable CNG Tank Using FEA Tool", Journal of Analysis & Computation (IJAC, UGC), Volume XV Issue VI, June 2021 ISSN: 0973-2861, pp. 71-78
- SumitEkbote, SidhheshGade, SanketMhetre, Raj Dhawade, Ashish R. Pawar, "Experimental Analysis Of Automatically Manufactured Chain Link Fencing Wire", Journal of Analysis & Computation (IJAC, UGC), Volume XV Issue VI, June 2021 ISSN: 0973- 2861, pp. 57-67
- 18. Tushar S. Kalaskar, Kashinath H. Munde, Ashish R. Pawar, "Design And Analysis Of Hybrid Aluminium-Composite Driveshaft With Crack Using Experimental Modal Analysis And FEA", Journal of Analysis & Computation (IJAC, UGC), Volume XV Issue VI, June 2021 ISSN: 0973-2861, pp. 27-40
- Sandhya R. More, Ganesh E. Kondalkar, Ashish R. Pawar, "Review Of Conformable Cng Tank Storage In Light Goods Vehicle", Journal of Analysis & Computation (IJAC, UGC), Volume XV Issue VI, June 2021 ISSN: 0973-2861, pp. 21-26
- 20. Deepak N. Patil, Ganesh E. Kondhalkar, Ashish R. Pawar, "Improvement In Productivity And Quality Of Bumper Punching Machine", Journal of Analysis & Computation (IJAC, UGC), Volume XV Issue V, May 2021 ISSN: 0973-2861, pp. 1-6

- Shubham A. Andore, Ashish R. Pawar, P. N. Abhyankar, "Study Of Effects Of Different Profiles Of Dental Implant Using FEA", Journal of Analysis & Computation (IJAC, UGC), Volume XV Issue V, May 2021 ISSN: 0973-2861, pp. 1-13
- 22. Abhilash D. Bhosale, Ashish R. Pawar, "Experimental & Numerical Investigation Of Pretention Effect On Fatigue Life Of Double Lap Bolted Joint Under Dynamic Shear Loading", Journal of Analysis & Computation (IJAC, UGC), Volume XV Issue V, May 2021 ISSN: 0973-2861, pp. 1-19
- Deepak N. Patil, Ganesh E. Kondhalkar, Ashish R. Pawar, "Structural Optimization Of Bumperfog Lamp Punching Machine", Journal of Analysis & Computation (IJAC, UGC), Volume XV Issue V, May 2021 ISSN: 0973-2861, pp. 71-84
- 24. Ashish Pawar, SurajJadhav, "Investigate Optimum Shape of Crash Box Analysis Experimentally & Numerically on Geometry Aspect" in Journal of Analysis & Computation (IJAC, UGC), Volume XIV Issue VII, July 2020 ISSN: 0973-2861
- 25. Ashish Pawar, YogeshVyavahare, Ganesh Kondhalkar, "Roof Crash Simulation of Passenger Car for Improving Occupant Safety in Cabin" in IUP Journal of Mechanical Engineering, Volume 13 Issue 2/3.
- 26. Ashish Pawar, SurajJadhav, "Experimental & Non-Linear Analysis to Investigate Optimum Shape Crash Box" in Journal of Interdisciplinary Cycle Research (JICR, UGC), Volume XII Issue VII, July 2020 ISSN: 0022-1945, pp. 966-973
- 27. Ashish Pawar, Swastik Kumar Pati, Ganesh Kondhalkar, "Comparative Analysis of Kenaf& Jute E Glass Epoxy Specimen Along with B Pillar Natural & Synthetic Combination Replica Test Under UTM" in Journal of Analysis & Computation (IJAC, UGC), Volume XIV Issue VII, July 2020 ISSN: 0973-2861
- 28. Ashish Pawar, HarshalDharmale, Ganesh Kondhalkar, "Experimental FEA Investigation of Bolt Loosening in a Bolted Joint Structure" in Journal of Analysis & Computation (IJAC, UGC), Volume XIV Issue VII, July 2020 ISSN: 0973-2861, pp. 1-12
- 29. Ashish Pawar, HarshalDharmale, Ganesh Kondhalkar, "Numerical Investigation Of Bolt Loosening In A Bolted Joint Structure" in Journal of Analysis & Computation (IJAC, UGC), Volume XIV Issue VII, July 2020 ISSN: 0973-2861, pp. 1-12
- 30. Ashish Pawar, AbhijeetSalunkhe, KashinathMunde, "Optimization of Power Lift Gate Spindle & Socket Assembly" in Journal of Analysis & Computation (IJAC, UGC), Volume XIV Issue VII, July 2020 ISSN: 0973-2861
- 31. Ashish Pawar, AbhijeetSalunkhe, KashinathMunde, "Investigate Numerical Analysis of Power Lift Gate Spindle & Socket Assembly with Modifications" in Journal of Analysis & Computation (IJAC, UGC), Volume XIV Issue VII, July 2020 ISSN: 0973-2861
- 32. Ashish Pawar, BalasahebTakale, "" in Journal of Analysis & Computation (IJAC, UGC), Volume XIV Issue VII, July 2020 ISSN: 0973-2861
- 33. Ashish Pawar, SampadaAhirrao, Ganesh Kondhalkar, "Fatigue Analysis of Leaf Spring Bracket for Light Duty Vehicles on Topology Optimization Approach" in Journalof Analysis & Computation (IJAC, UGC), Volume XIV Issue VII, July 2020 ISSN: 0973-2861, pp. 1-11
- 34. Ashish Pawar, Rahul Nimbalkar, "Investigation of Carbon Fiber & E Glass Epoxy Composite with Multi-Bolt Joints using Tensile Loading " in Journal of Analysis & Computation (IJAC, UGC), Volume XIV Issue VII, July 2020 ISSN: 0973-2861
- 35. Ashish Pawar, Rahul Nimbalkar, "Numerical Analysis of Carbon Fiber & E Glass Epoxy Composite Plates in Tensile Loading with Multi-Bolt Joints" in Journal of Analysis & Computation (IJAC, UGC), Volume XIV Issue VII, July 2020 ISSN: 0973-2861

- 36. Ashish Pawar, MakarandPatil, Ganesh Kondhalkar, "Predication of Effect of Welding Process Parameter of MIG Process on Weld Bead Geometry" in Journal of Analysis & Computation (IJAC, UGC), Volume XIV Issue VII, July 2020 ISSN: 0973-2861
- 37. Ashish Pawar, "Topology Optimization Of Leaf Spring Bracket For Light Duty Vehicle" in Journal of Emerging Technologies and Innovative Research (JETIR, UGC), Volume 6 Issue 5, May 2019 ISSN: 2349-5162
- 38. Ashish R. Pawar, Dr. K. H. Munde, VidyaWagh, "Stress Analysis of Crane Hook with Different Cross Section Using Finite Element Method" in Journal of Emerging Technologies and Innovative Research (JETIR, UGC), Volume 6 Issue 1, Jan 2019 ISSN: 2349-5162, pp. 79-83
- 39. Ashish R. Pawar, Dr. K. H. Munde, Mahesh Mestry, "Pre-Stressed Modal Analysis of Composite Bolted Structure" in Journal of Emerging Technologies and Innovative Research (JETIR, UGC), Volume 5 Issue 7, July 2018 ISSN: 2349-5162
- 40. Ashish R. Pawar, KashinathMunde, Vijay Kalantre, "Topology Optimization of Driver Cabin Mounting Bracket of Heavy Commercial Vehicle" in International Journal of Science & Engineering Development Research (IJSDR), Volume 3, Issue 7, July 2018 ISSN: 2455-2631
- 41. Ashish R. Pawar, KashinathMunde, Vijay Kalantre, "Topology Optimization of Front Leaf Spring Mounting Bracket" in International Journal of Science & Engineering Development Research (IJSDR), Volume 3, Issue 7, July 2018 ISSN: 24